

Palynological characteristics of the heterostylous subspecies of *Linum mucronatum* Bertol.

S. M. TALEBI¹, F. FARAHANI², M. SHEIDAI² & Z. NOORMOHAMMADI³

¹ Department of Biology, Faculty of Sciences, Arak University, Arak IR-38156-8-8349, Iran
² Faculty of Biological Sciences, Shahid Beheshti University, Tehran, Iran
³ Department of Biology, School of Sciences, Science and Research Branch, Islamic Azad University, Tehran, Iran

Author for correspondence: S. M. Talebi (Seyedmehdi Talebi@Yahoo.com)

Editor: T. Garnatje

Received 27 October 2013; accepted 12 May 2014

Abstract

PALYNOLOGICAL CHARACTERISTICS OF THE HETEROSTYLOUS SUBSPECIES OF *LINUM MUCRONATUM* BERTOL.— *Linum mucronatum* is a heterostylous species from sect. *Syllinum* with four subspecies in Iran. The present study examines palynological characteristics of the heterostylous subspecies of *Linum mucronatum*, pollen characters of brevistylous individuals (pins) as well as longistylous individuals (thrums) of these plants by scanning electron microscope and light microscope using the prolonged acetolysis procedure. Sixteen qualitative and quantitative characters were investigated. Pollen equatorial shapes varied between pin and thrum individuals of each subspecies with the exception of *L. mucronatum* subsp. *assyriacum*. Pollen sculptures varied between pin and thrum samples of each subspecies and were seen in the gemmate, clavate and baculate shapes. In addition, quantitative palynological characters differed between plants and ANOVA test showed significant variations for traits such as equatorial length, colpi width and apocolpium diameter. Hetrostylous individuals of each subspecies were separated from others in the UPGMA tree and also in the PCO and PCA plots. This study confirmed variations in pollen features between pin and thrum individuals of each subspecies.

Key words: heterostyly; Linum mucronatum; pollen characters; thrum/pin individuals.

Resumen

CARACTERISTICAS PALINOLÓGICAS DE LAS SUBSPECIES DE *LINUM MUCRONATUM* BERTOL. CON HETEROSTILIA.— *Linum mucronatum* es una especie con heterostilia, que pertenece a la sección *Syllinum* del género *Linum*, y tiene cuatro subespecies en Irán. En el presente estudio se examinan las características palinológicas de las subespecies heterostilas de *Linum mucronatum* Bertol., así como los caracteres polínicos de individuos de los morfos brevistilo (*pin*) y longistilo (*thrum*) de estas plantas, mediante microscopía electrónica de *scanning* y microscopía óptica usando el método de acetolisis prolongada. Se estudiaron un total de 16 caracteres cualitativos y cuantitativos. La forma ecuatorial del polen varía entre los morfos *pin* y *thrum* en todas las subspecies, excepto en *L. mucronatum* subsp. *assyriacum*. La ornamentación también varía entre las muestras de morfos *pin* y *thrum* de cada subespecie, en los que se puede observar polen gemado, clavado y baculado. En algunos caracteres palinológicos cuantitativos, se encontraron también diferencias entre morfos y el test de ANOVA muestra que son significativas en cuanto a la longitud ecuatorial, la anchura de los colpos y el diámetro del apocolpio. Los individuos heterostilos de cada susbespecie aparecen separados en el árbol UPGMA y también en los gráficos de PCO y PCA. Este estudio confirma las diferencias en las características del polen entre individuos *pin y thrum* de cada una de las subespecies.

Palabras clave: características polínicas; heterostilia; individuos thrum/pin; Linum mucronatum

Cómo citar este artículo / Citation

Talebi, S. M., Farahani, F., Shedai, M. & Noormohammadi, Z. 2014. Palynological characteristics of the heterostylous subspecies of *Linum mucronatum* Bertol. *Collectanea Botanica* 33: e004. doi: http://dx.doi.org/10.3989/collectbot.2013.v33.004

Copyright

© 2014 CSIC. Este es un artículo de acceso abierto distribuido bajo los términos de la licencia Creative Commons Attribution-Non Commercial (by-nc) Spain 3.0.

INTRODUCTION

Among diverse sexual systems in flowering plants, heterostyly has been one of the most attractive mating systems for researchers, although heterostylous plants are the minority within angiosperms (Naiki, 2012). In distylous taxa, two flower morphs are known as pin (long style/low anther) and thrum (short style/high anther). Ganders (1979) reviewed the taxonomic distribution of heterostyly and listed 164 genera in 24 families. Since then, new heterostylous taxa have been reported and based on the APG III classification system (APG III, 2009), in a way that 199 genera in 28 families in 15 orders are recognized as taxa that contain heterostylous species (Naiki, 2012).

Darwin provided the first functional interpretation of the adaptive significance of heterostyly and speculated on the evolutionary pathway leading to the evolution of distyly (Darwin, 1877; Barrett, 2010). A number of elaborate studies examining morphological, genetic, physiological, ecological, pollination, inheritance, phylogenetic reconstruction and evolutionary fields have been accumulated after Darwin's seminal work on heterostyly (Darwin, 1877; Dulberger, 1992; Pérez-Barrales et al., 2006; Barrett & Shore, 2008; Weller, 2009; Cohen, 2010). Although morphological differences are found between species, several characteristics are shared among them. These morphological differences promote self-incompatibility to initiate outcrossing, which is essential for seed production since most heterostylous species are self-incompatible (Barrett, 1992; Richards, 1997).

Linum is the main genus of flax family (Linaceae) and it is widely distributed in the world with over 180 species (Heywood, 1993; McDill et al., 2009). Several studies have described the breeding system of Linum species. These studies showed that heterostyly (distyly) is widespread in this genus (Ockendon, 1968; Dulberger, 1973; Rogers, 1979; Güvensen et al., 2013). One of the first researchers of this genus was Darwin; he revealed the existence of distyly in several species such as L. pubescens Banks & Sol., L. grandiflorum Desf., L. mucronatum Bertol., L. flavum L., L. perenne L., L. austriacum L., and L. maritimum L. (Güvensen et al., 2013). This feature exists in four of the five sections recognized by Ockendon & Walters (1968), namely, Linum, Syllinum, Dasylinum and Linastrum.

Heterostylous species display some morphological and micromorphological characteristics such as the number and size of pollen grains, stamens shape, and shape and color of stigma while its surface papillae were different in pin and thrum plants (Richards & Barrett, 1992). Similarly, in heterostylous species of Linum such as L. perenne, L. grandiflorum and L. alpinum morphological traits like exine sculpturing structure, the stigma size as well as the wall structure of the papillae, differ between the pin and thrum plants (Dulberger, 1981) and also in the case of nuclear genome size (Talebi et al., 2012a). In other species of the genus, e.g. L. album, L. austriacum and L. glaucum, some morphological features and pollen sculpturing shape vary between thrum and pin populations (Talebi et al., 2012a). Furthermore, Armbruster et al. (2006) found variation in distyly of Linum suffruticosum L., with styles and stamens bending and twisting, achieving a three-dimensional arrangement.

Linum mucronatum Bertol. belongs to sect. *Syllinum* Griseb. It is a heterostylous species with four subspecies in Iran (Sharifnia & Assadi, 2001). *Linum mucronatum* was reported to be a very variable species (Özcan & Zorlu, 2009), and a palynological study confirmed these interpretations (Talebi *et al.*, 2012*b*).

Pollen morphology in the genus *Linum* has an important taxonomic value (Saad, 1961; Erdtman, 1964). Characters such as exine sculpturing have been used as diagnostic at various taxonomic levels (Xavier & Rogers, 1963; Ockendon, 1968), as well as intraspecific exine polymorphism (Dulberger, 1981). In the present study in order to study the effects of heterostyly on palynological characters, pollen morphological traits of pin as well as thrum individuals of four *L. mucronatum* subspecies were investigated in Iran.

MATERIALS AND METHODS

Plant samples

Plant specimens of pin and thrum individuals of four *L. mucronatum* subspecies, namely *L. mucronatum* subsp. *armenum*, *L. mucronatum* subsp. *mucronatum*, *L. mucronatum* subsp. *orientale* and *L. mucronatum* subsp. *assyriacum* were collected from natural populations in different regions of

Таха	Locality	Voucher
L. mucronatum Bertol. subsp. mucronatum pin	Hamedan, Avaj, 2350 m	HSBU2011196
L. mucronatum Bertol. subsp. mucronatum thrum	Hamedan, Avaj, 2350 m	HSBU2011296
L. mucronatum subsp. orientale (Boiss.) P. H. Davis pin	Zanjan, 90 km Abhar to Zanjan, 1839 m	HSBU2011132
L. mucronatum subsp. orientale (Boiss.) P. H. Davis thrum	Zanjan, 90 km Abhar to Zanjan, 1839 m	HSBU2011232
L. mucronatum subsp. armenum (Bordzil.) P. H. Davis pin	Azerbaijan, Salmas, Ghoshchi, 1557 m	HSBU2011140
L. mucronatum subsp. armenum (Bordzil.) P. H. Davis thrum	Azerbaijan, Salmas, Ghoshchi, 1557 m	HSBU2011240
L. mucronatum subsp. assyriacum P. H. Davis pin	Khuzestan, Izeh, Atabaki Park, 350 m	HSBU2011164
L. mucronatum subsp. assyriacum P. H. Davis thrum	Khuzestan, Izeh, Atabaki Park, 350 m	HSBU2011264

Table 1. Locality and herbarium voucher number of studied subspecies of Linum mucronatum.

Iran during spring 2010 and 2011. In each locality three to four individuals were collected randomly per each morph. Details of localities and voucher numbers are given in Table 1. Vouchers have been deposited in the herbarium of Shahid Beheshti University of Tehran, Iran (HSBU).

Palynological study

Pollen grains were obtained from mature buds of heterostyled individuals. For each subspecies, three specimens were used and from each specimen, at least three to four anthers were investigated and their pollen grains prepared for scanning electron microscope (SEM) and light microscopy (LM) using the prolonged acetolysis procedure of Erdtman (1960).

For LM, the pollen grains were mounted in glycerin jelly and sealed with paraffin. The polar (P) and equatorial (E) shape and length and P/E ratios were obtained under the light microscope (×1000). Three replicates were used for character measurements.

For SEM, the pollen grains were transferred directly to double-sided tape affixed stubs; they were then vacuum-coated with gold in Biorad E5200 auto sputter coater (Bio-Rad, Hercules, CA, USA) and were examined and photographed by a CamScan MV2300 scanning electron microscope at 10kV (Electron Optic Services Inc., Ottawa, Canada). The sculpturing types and dimensions, together with their fine structure, as well as colpi dimensions, apocolpium and mesocolpium length were studied (Table 2). The terminology in this paper corresponds to that the one used by Moore *et al.* (1991).

Statistical analyses

For grouping the studied heterostyled individuals, data were standardized (mean = 0, variance = 1) and used for the multivariate analyses including Unweighted Paired Group using Average (UPGMA), Principal Coordinate Ordination (PCO), and Principal Coordinate Analysis (PCA), *cf.* Podani (2000).

One-way ANOVA and t-test were employed to assess the significance of quantitative palynological difference between morph and among subspecies. Pearson's coefficient of correlation was used to ascertain the strength of correlations between quantitative palynological characters. NTSYS v2 (Rohlf, 1998) and SPSS v9 (1998) were used for statistical analyses.

RESULTS

In the present study pollen morphological and micromorphological characters of heterostyled individuals belonging to four subspecies of *L. mucronatum* were investigated. Four qualitative and eleven quantitative morphological traits (totally sixteen characters) were examined. In the formerly studied subspecies, pollen grains were trizonocolpate, with three long grooves in equatorial zone and had monomorphic or polymorphic processes on their surfaces.

Pollen polar shape was similar between pin and thrum individuals of each subspecies, while this character was alike among subspecies and was seen in the shape of circular. In contrast, pollen equatorial shape was different between pin and thrum individuals of each subspecies with the exception of *L*.

: sample size;	
short style; N:	
e; Thrum:	
long style; 7	
n). Pin: l	
are in µr	
ll values	
species (a	
<i>ttum</i> subsl	
тисгопа	
als of <i>L</i> .	
s individu	
rostylous	
s of hete	
character	
ological	
ted palyn	leviation.
2. Select	tandard d
Table	SD: st

4

Taxa	Statis- tical param- eters	Equato- rial shape	Equa- torial length (E)	Polar shape	Polar length (P)	P/E	Aper- ture shape	Colpi length	Colpi width	Apocol- pium length	Aper- ture length	Aper- ture width	Aper- ture dis- tance	Meso- colpium	Colpi length/ width
L. mucronatum	Mean		34.86		65.00	1.86	haculate	52.24	3.88	13.40	1.37	1.35	0.81	26.34	13.02
subsp. assyriacum	N	- elliptic emanate	25	circular	25	25	and	25	25	25	25	25	25	25	25
Thrum	SD		6.61		3.62	0.33	pilate	9.16	0.60	0.49	0.51	0.49	0.34	0.93	2.75
L mucronatum	Mean		37.80		67.10	1.77	gemmate	50.76	4.15	11.28	1.35	1.19	0.66	23.60	12.30
subsp.	N	- elliptic emanate	25	circular	25	25	and	25	25	25	25	25	25	25	25
assyriacum Pin	SD	- 2000	2.70		1.24	0.16	baculate	3.43	0.57	.0.78	0.11	0.09	0.03	0.82	1.66
L mucronatum	Mean	,	43.25		42.40	0.98	gemmate	31.45	3.69	13.25	1.41	1.23	0.64	28.76	8.33
subsp.	Ν	obtuse-	25	circular	25	25	and	25	25	25	25	25	25	25	25
armenum Pin	SD	- 2382118 11 -	2.87		1.19	0.09	baculate	1.61	0.80	2.18	0.07	0.06	0.12	1.90	1.92
L. mucronatum	Mean	.	39.55		46.98	1.18	gemmate	39.43	5.21	17.99	1.18	1.14	0.45	32.59	7.69
subsp.	Ν	- elliptic	25	circular	25	25	and	25	25	25	25	25	25	25	25
Thrum	SD	- 200000 -	6.17		3.87	0.11	clavate	3.57	0.93	0.36	0.082	0.11	0.04	0.53	1.61
L. mucronatum	Mean	,	37.50		52.00	1.38	oemmate	42.97	2.79	15.39	1.12	1.10	.51	28.61	15.47
subsp.	Ν	obtuse-	25	circular	25	25	and	25	25	25	25	25	25	25	25
Pin	SD	-	3.09		2.90	0.15	clavate	2.68	0.634	0.71	0.04	0.05	0.12	3.38	4.55
L. mucronatum	Mean		43.28		46.98	1.08	small	40.91	7.69	39.79	1.51	1.41	0.58	29.92	5.27
subsp. mucronatum	Ν	elliptic-	25	circular	25	25	and large	25	25	25	25	25	25	25	25
Thrum	SD		1.48		1.36	0.045	gemmate	2.12	1.67	0.48	0.18	0.13	0.16	1.93	1.33
L mucronatum	Mean	,	39.89		59.88	1.50	small	45.99	2.67	16.47	1.41	1.36	0.76	27.89	17.31
subsp.	Ν	obtuse-	25	circular	25	25	and large	25	25	25	25	25	25	25	25
<i>orientale</i> Pin	SD		0.67		0.95	0.04	gemmate	1.45	0.42	0.88	0.08	0.08	0.25	0.72	2.22
L. mucronatum	Mean		52.01		46.97	0.90		39.30	13.87	50.62	1.41	1.29	0.78	34.65	2.84
subsp. orientale	Ν	circular	25	circular	25	25	gemmate	25	25	25	25	25	25	25	25
Thrum	SD		1 07		0 49	0.01		1 97	2.08	CU C	0 14	0.15	737	1 63	0.46

mucronatum subsp. assyriacum, the shape of which was elliptic-emanated and similar between pin and thrum individuals. Pollen equatorial shapes in pin individuals of subspecies L. mucronatum subsp. armenum, L. mucronatum subsp. mucronatum and L. mucronatum subsp. orientale were similar. These conditions were true in the case of thrum samples of L. mucronatum subsp. armenum and L. mucronatum subsp. mucronatum and were alike in the shape of elliptic-obtuse (Fig. 1). Pollen sculptures were different between pin and thrum samples of each subspecies and were seen in the gemmate and clavate shapes (L. mucronatum subsp. armenum thrum and *L. mucronatum* subsp. *mucronatum* pin), in the small and large gemmate (L. mucronatum subsp. mucronatum thrum, L. mucronatum subsp. orientale pin and L. mucronatum subsp. orientale thrum) and in the gemmate with baculate (L. mucronatum subsp. armenum pin and L. mucronatum subsp. assyriacum pin) (Fig. 2).

Pollen quantitative traits were different between heterostylous individuals and subspecies. Box and whisker plots are ideal for detecting and illustrating distributions pattern of quantitative data because the central, widespread and overall range are immediately apparent. In order to show the shape of data distribution, their central values as well as their variability and box and whisker plots were used for quantitative pollen data (Fig. 3). Largest length of equatorial axis (52.01 μ m) was seen in L. mucronatum subsp. orientale thrum, while shortest equatorial axis length (34.86 μ m) was found in L. mucronatum subsp. assyriacum thrum. The shortest (42.40 µm) and largest (67.10 µm) polar axis length were found in pin individuals of L. mucronatum subsp. armenum and L. mucronatum subsp. assyriacum respectively. The smallest (0.90) and also the highest (1.86) polar/equatorial axis (P/E)ratio occurred in L. mucronatum subsp. orientale thrum and L. mucronatum subsp. assyriacum thrum respectively. The longest colpi (52.24 µm) were seen in L. mucronatum subsp. assyriacum thrum, while the smallest (31.45 µm) was found in L. mucronatum subsp. armenum pin. ANOVA test showed significant variations (P < 0.01) of some quantitative traits such as equatorial length, colpi width, and apocolpium diameter (Table 3). Pollen sizes in each subspecies varied between thrum and pin individuals, while paired t-test analysis did not show significant variations (P < 0.05) in pollen

size within thrum and pin individuals of the studied subspecies.

Heterostylous individuals of each subspecies were separated from each other in UPGMA tree (Fig. 4) and also PCA and PCO plots (Figs. 5 and 6). In addition, thrum individuals of L. mucronatum subsp. mucronatum and L. mucronatum subsp. orientale were placed far from others. This subject confirmed variations in pollen features between pin and thrum individuals of each subspecies. PCA biplot showed that some of heterostyled individuals had distinguished traits which became differentiated from others. For example, colpi width and apocolpium diameter were important characters in thrum samples of L. mucronatum subsp. mucronatum and L. mucronatum subsp. orientale or aperture shape was a distinct characteristic of L. mucronatum subsp. armenum thrum (Fig. 7).

DISCUSSION

Heterostyly is one of the most visible and fascinating examples of convergent evolution in plants, and it is present in all plant forms, from herbs to trees (Vuilleumier, 1967; Thompson, 2005). In this study, anther height in thrum flowers was larger than style height; the opposite was observed in pin flowers. In addition to the floral dimorphism, dimorphism in pollen size between thrum and pin flowers has often been reported, thrum pollen grains being larger (e.g. Baker, 1953; Dulberger, 1992; Ping & Johnston, 2001). In the present work, pollen grains traits were examined between pin and thrum individuals of four *L. mucronatum* subspecies.

Polar shape was similar between pin and thrum individuals of the studied taxa; this characteristic was also fixed among subspecies. In contrast, pollen equatorial shape varied between long and thrum flowers. Equatorial shapes were alike between pin individuals of some subspecies. These conditions were also found in thrum samples of some subspecies (for example, subsp. *mucronatum* and subsp. *armenum*); therefore equatorials shapes were analogous between thrum individuals of studied taxa. This has been described in other *Linum* species; for example, in *L. grandiflorum* pollen dimorphism was found (Saad, 1961; Erdtman, 1964; Dulberger, 1981). The numbers of pollen grains produced per flower and pollen size polymorphism between the

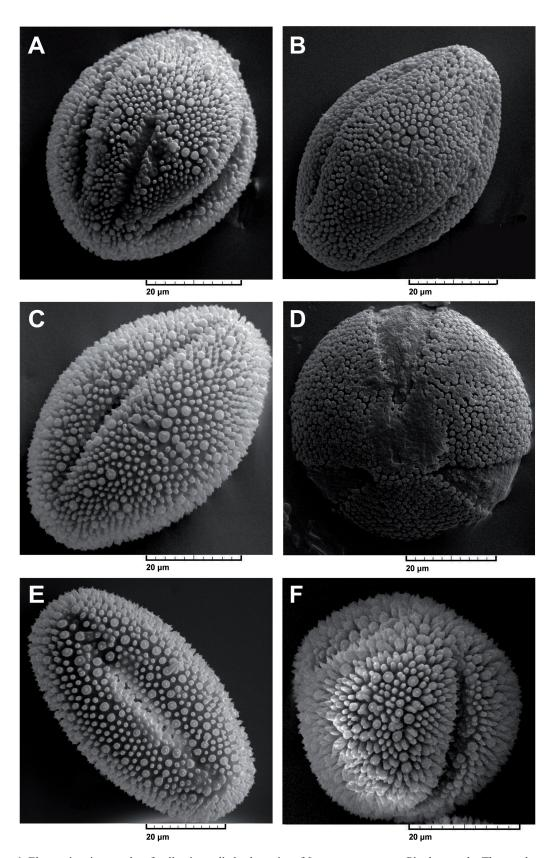


Figure 1. Electronic micrographs of pollen in studied subspecies of *Linum mucronatum*. Pin: long style; Thrum: short style. (A), subsp. *mucronatum* pin; (B), subsp. *mucronatum* thrum; (C), subsp. *orientale* pin; (D), subsp. *orientale* thrum; (E), subsp. *assyriacum* pin; (F), subsp. *armenum* pin. Scale bar: 20 µm.

Collectanea Botanica vol. 33 (enero-diciembre 2014), e004, ISSN-L: 0010-0730, http://dx.doi.org/10.3989/collectbot.2013.v33.004

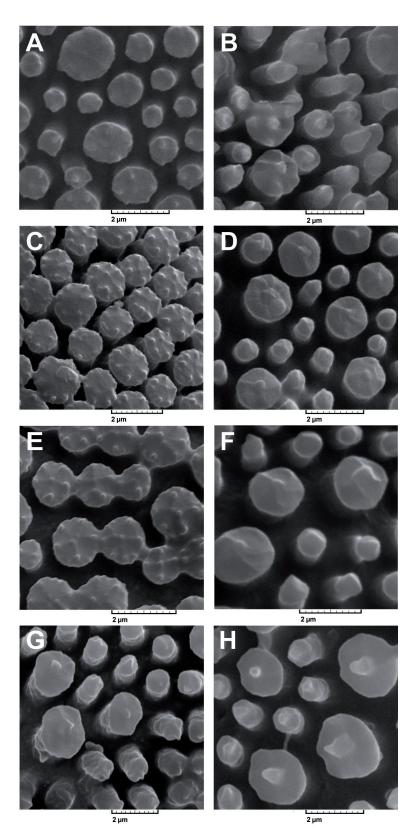


Figure 2. Electronic micrographs of exine surface sculpturing in the studied subspecies of *Linum mucronatum*. Pin: long style, Thrum: short style. (A), subsp. *armenum* thrum; (B), subsp. *armenum* pin; (C), subsp. *mucronatum* thrum; (D), subsp. *mucronatum* pin; (E), subsp. *orientale* thrum; (F) subsp. *orientale* pin; (G), subsp. *assyriacum* thrum; (H), subsp. *assyriacum* pin. Scale bar: 20 µm.

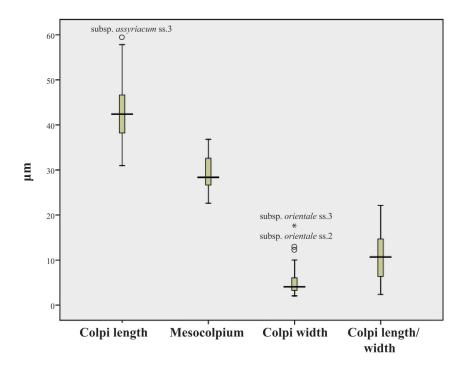


Figure 3. Box and whisker plots of quantitative palynological data.




Figure 4. UPGMA tree of the heterostylous individuals of *Linum mucronatum* subspecies.

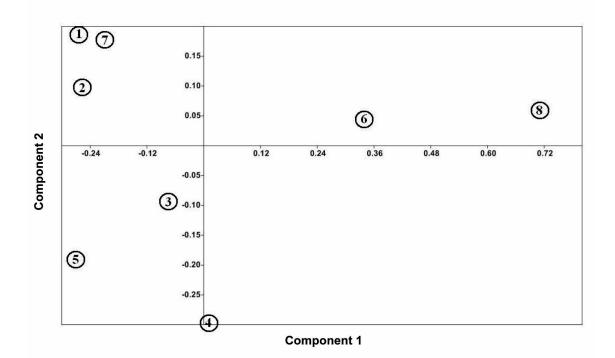


Figure 5. PCA plot of heterostylous individuals of the studied subspecies: (1), *L. mucronatum* subsp. *assyriacum* thrum; (2), *L. mucronatum* subsp. *assyriacum* pin; (3), *L. mucronatum* subsp. *armenum* pin; (4), *L. mucronatum* subsp. *armenum* thrum; (5), *L. mucronatum* subsp. *mucronatum* pin; (6), *L. mucronatum* subsp. *mucronatum* subsp. *orientale* pin; (8), *L. mucronatum* subsp. *orientale* thrum.

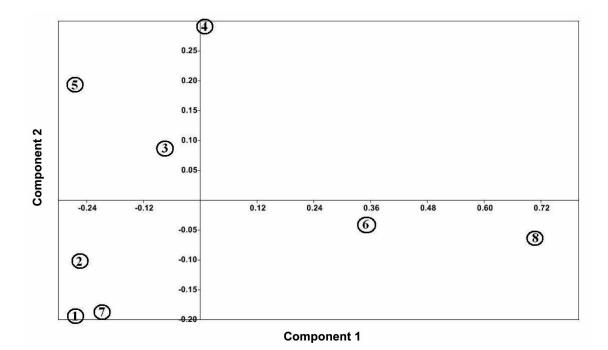


Figure 6. PCO plot of heterostylous individuals of the studied *L. mucronatum* subspecies: (1), *L. mucronatum* subsp. *assyriacum* thrum; (2), *L. mucronatum* subsp. *assyriacum* pin; (3), *L. mucronatum* subsp. *armenum* pin; (4), *L. mucronatum* subsp. *armenum* thrum; (5), *L. mucronatum* subsp. *mucronatum* pin; (6), *L. mucronatum* subsp. *mucronatum* subsp.

Characters		Sum of Squares	d.f.	Mean Square	F	Р
	Between Groups	4572.329	7	653.190	47.211	0.000
Equatorial length	Within Groups	2656.402	192	13.835		
	Total	7228.730	199			
	Between Groups	15,639.257	7	2234.180	421.262	0.000
Polar length	Within Groups	1018.278	192	5.304		
	Total	16,657.536	199			
Polar/equatorial axis length ratio	Between Groups	22.856	7	3.265	138.328	0.000
	Within Groups	4.532	192	0.024		
length ratio	Total	27.388	199			
	Between Groups	7430.370	7	1061.481	65.921	0.000
Colpi length	Within Groups	3091.642	192	16.102		
	Total	10,522.013	199			
	Between Groups	2424.905	7	346.415	280.324	0.000
Colpi width	Within Groups	237.267	192	1.236		
	Total	2662.172	199			
	Between Groups	4754.569	7	679.224	122.740	0.000
Colpi length/width ratio	Within Groups	1062.495	192	5.534		
iuto	Total	5817.065	199			
Apocolpium diameter	Between Groups	2.082×10^{7}	7	2.975×10 ⁶	2.218×106	0.000
	Within Groups	257.456	192	1.341		
	Total	2.082×10^{7}	199			
	Between Groups	2075.442	7	296.492	99.667	0.000
Mesocolpium width	Within Groups	571.166	192	2.975		
	Total	2646.607	199			

Table 3. Results on the ANOVA analysis to assess for differences in quantitative palynological traits in *Linum mucronatum* subspecies. d.f.: degrees of freedom; *F*: *F*-statistic; *P*: probability.

morphs are sometimes associated with heterostyly as ancillary characteristics (Naiki, 2012).

In the studied subspecies, pollen size in thrum individuals was larger than in pin ones, with the exception of subsp. *assyriacum*. This condition was also found in species of the genera *Damnacanthus* (Naiki & Nagamasu, 2003), *Plumbago* (Ferrero *et al.*, 2009) and *Polygonum* (Chen & Zhang, 2010).

With the exception of subsp. *orientale*, pollen surface sculpturing types varied between pin and thrum flowers in each subspecies. Although, the kind of sculpture looked alike in thrum and pin flower in subsp. *orientale*, the size of surface ornamentation in pollen grains was unequal and presented in small and large parts. In some heterostylous species of *Linum* such as *L. austriacum*, *L. album* and *L. glaucum*, exine sculpturing structure differed between pin and thrum flowers (Talebi *et al.*, 2012*a*). Furthermore dimorphic exine ornamentation was observed in other *Linum* species for example, *L. grandiflorum*, *L. perenne*, *L. pubescens*, *L. mucronatum*, *L. flavum*, and *L. maritimum* (Dulberger, 1974). Pollen polymorphism associated to the morphs is a typical feature in heterostyly species. Exine pattern of pollen can interact with biotic and abiotic pollination vectors, and it can also interact with the surface area of the stigma interface and mediate stigma adhesions (Talebi *et al.*, 2012*a*).

Aperture size, number and complexity affect environmental vulnerability to desiccation, fungal invasion and mechanical stress, and serve as portals for pollen tube exit during germination (Edlund *et al.*, 2004). Wang *et al.* (2009) found

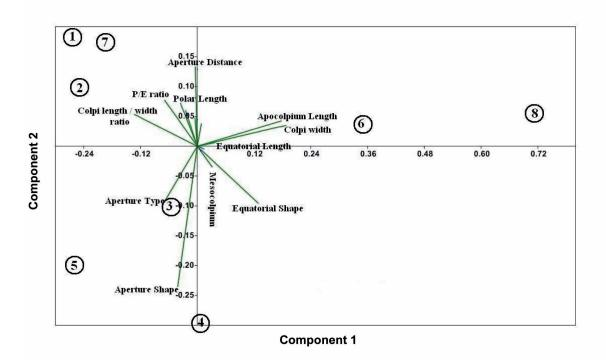


Figure 7. PCA biplot of palynological characters of *Linum mucronatum* subspecies: (1), *L. mucronatum* subsp. *assyriacum* thrum; (2), *L. mucronatum* subsp. *assyriacum* pin; (3), *L. mucronatum* subsp. *armenum* pin; (4), *L. mucronatum* subsp. *armenum* thrum; (5), *L. mucronatum* subsp. *mucronatum* pin; (6), *L. mucronatum* subsp. *mucronatum* thrum; (7), *L. mucronatum* subsp. *natum* subsp. *orientale* pin; (8), *L. mucronatum* subsp. *orientale* thrum.

that in *Pedicularis* (Orobanchaceae) there was a significant association between pollen aperture types and corolla types, as well as between pollination syndromes and corolla. There was a distinct correlation between exine ornamentation, floral morphology and pollination in *Bauhinia* (Ferguson & Pearce, 1986). Differences in surface ornamentation in pollen grains have also been reported in some distylous species (Baker, 1953, 1956; Dulberger, 1975). For example, pollen grains are reticulate or spinulose in *Waltheria* (Köhler, 1976), and smooth or granulate muri in *Damnacanthus* (Naiki & Nagamasu, 2003).

Heterostyly should be considered a morphological variation more than simple variations in anther and style height, because other characters, i.e. morphological and cytological traits show difference between pin and thrum individuals. This condition leads to intra and interpopulation variance. Talebi *et al.* (2012*a*) examined morphological, cytological and also palynological characters of three thrum and pin populations of three species of the genus *Linum*, namely *L. austriacum*, *L. glaucum* and *L. album*. Results showed a higher mean value of the plant height, size of the basal leaves width, flower leaves width, calyx length, sepal length and petal length occurred in the pin plants, while the mean value of branch number, basal leaves length, flower leaves length, calyx width, pedicel length and sepal length was higher in the thrum plant populations. In their study, t-test analyses of morphological characters showed significant difference for some of the studied characters. Principal coordinate analysis of pin and thrum plant populations based on all morphological characters also separated the two morphs of the three species studied. C-values obtained by flow cytometry, differed in the pin and thrum plants of the studied species and also the aperture shape differed between these populations (Talebi *et al.*, 2012*a*).

The arrangements of pin and thrum individuals of the studied taxa in plots and tree were very interesting as the heterostylous individuals of some subspecies were separated from each other. For example, thrum individuals of subsp. *orientale* and subsp. *mucronatum* were closely tougher.

Similarities in pollen can influence palynological taxonomic treatment in this genus. Pollen morphology of the genus *Linum* could not firmed any of the previously proposed arranging the species in sections (Grigoryevka, 1988) and also the obtained palynological data of fifteen *Linum* taxa cannot show the species relationship in sections and also infraspecific classification in the mentioned genus (Talebi *et al.*, 2012*b*).The reasons of these uncongenial may be related to heterostyly phenomenon which abundantly present in this genus and about 40% of these species are distylous and occurred in four out of five sections of the genus, namely *Linum*, *Syllinum*, *Dasylinum* and *Linastrum* (Rogers, 1979; Sharifnia & Assadi, 2001).

Two major models were considered for evolution of heterostyly (mainly distyly) in plants: change in flowers morphology or diallelic self-incompatibility designing by Charlesworth & Charlesworth (1979). Based on this model, under conditions of pollinator limitation, self-incompatibility first occurred within a homostylous population as a result of selection to prevent self-fertilization then stigma height polymorphism occurred to reduce intra-flower interference between males and females, and subsequently reciprocal herkogamy evolved to promote legitimate pollination. Another model proposed by Lloyd & Webb (1992). These authors proposed that the ancestral flowers showed approach herkogamy, and subsequent polymorphism in stigma height followed by invading and spreading a mutant that had shortened style length, and then reciprocal herkogamy was established by the appearance of reverse herkogamous mutants. Heteromorphic self-incompatibility may arise if selection restricts self-fertilization. The phylogenetic study of *Linum* and Linaceae subfamily Linoideae indicates that neither heterostyly nor homostyly can yet be confirmed as the ancestral state in Linoideae or Linaceae, but provide strong evidence that breeding system is evolutionarily labile in this group (McDill et al., 2009).

REFERENCES

- APG III. 2009. An update of the Angiosperm Phylogeny Group classification for the orders and families of flowering plants: APG III. *Botanical Journal of the Linnean Society* 161: 105–121.
- Armbruster, W. S., Pérez-Barrales, R., Arroyo, J., Edwards, M. E. & Vargas, P. 2006. Three-dimensional reciprocity of floral morphs in wild flax (*Linum suffruticosum*): a new twist on heterostyly. *New Phytologist* 171: 581–590.
- Baker, H. G. 1953. Dimorphism and monomorphism in the Plumbaginaceae. *Annals of Botany* 17: 433–445.
- Baker, H. G.1956. Pollen dimorphism in the Rubiaceae. *Evolution* 10: 23–31.

- Barrett, S. C. H. 1992. Evolution and function of heterostyly. Springer, Berlin.
- Barrett, S. C. H. 2010. Darwin's legacy: the forms, function and sexual diversity of flowers. *Philosophical Transactions* of the Royal Society of London, B, Biological Sciences 365: 351–368.
- Barrett, S. C. H. & Shore, J. S. 2008. New insights on heterostyly: Comparative biology, ecology and genetics. In: Franklin-Tong, V. (Ed.), *Self-incompatibility in flowering plants: Evolution, diversity and mechanisms*. Springer-Verlag, Berlin: 3–32
- Charlesworth, D. & Charlesworth, B. 1979. A model for the evolution of distyly. *American Naturalist* 114: 467–498.
- Chen, M. L. & Zhang, X. P. 2010. Distyly in *Polygonum jucundum* Meisn. (Polygonaceae). *Plant Systematics and Evolution* 288: 139–148.
- Cohen, J. I. 2010. 'A case to which no parallel exists': the influence of Darwin's different forms of flowers. *American Journal of Botany* 97: 701–716.
- Darwin, C. 1877. The different forms of flowers on plants of the same species. John Murray, London.
- Dulberger, R. 1973. Distyly in *Linum pubescens* and *L. mucronatum. Botanical Journal of the Linnean Society* 66: 117– 126.
- Dulberger, R. 1974. Structural dimorphism of stigmatic papilla in distylous *Linum* species. *American Journal of Botany* 61: 238–243.
- Dulberger, R. 1975. Intermorph structural differences between stigmatic and pollen grains in relation to incompatibility in Plumbaginaceae. *Proceedings of the Royal Society, B, Biological Sciences* 188: 257–274.
- Dulberger, R. 1981. Dimorphic exine sculpturing in three distylous species of *Linum* (Linaceae). *Plant Systematics and Evolution* 139: 113–119.
- Dulberger, R. 1992. Floral polymorphisms and their functional significance in the heterostylous syndrome. In: Barrett, S. C. H. (Ed.), *Evolution and function of heterostyly*. Springer, Berlin, Heidelberg & New York: 41–84.
- Edlund, A. F., Swanson, R. & Preuss, D. 2004. Pollen and stigma structure and function: the role of diversity in pollination. *Plant Cell* 16 Suppl: S84–S97.
- Erdtman, G. 1960. The acetolysis method. Svensk Botanisk Tidskrift 54: 561–564.
- Erdtman, G. 1964. Palynology. In: Turrill, N. B. (Ed.), Vistas in Botany IV. Recent Researches in Plant Taxonomy. Permagon Press, Oxford: 23–54.
- Ferguson, I. K. & Pearce, K. J. 1986. Observations on the pollen morphology of the genus *Bauhinia* L. (Leguminosae: Caesalpinioideae) in the neotropics. In: Blackmore, S. & Ferguson, I. K. (Eds.), *Pollen and spores: form and function*. Academic Press, London: 283–296.
- Ferrero, V., de Vega, C., Stafford, G. I., Van Staden, J. & Johnson, S. D. 2009. Heterostyly and pollinators in *Plumbago auriculata* (Plumbaginaceae). *South African Journal of Botany* 75: 778–784.
- Ganders, F. R. 1979. The biology of heterostyly. *New Zealand Journal of Botany* 17: 607–635.
- Grigoryevka, V. V. 1988. [The pollen grain morphology in the genus *Linum (Linaceae)* of the flora of the USSR]. *Botanicheskii Zhurnal SSSR* 73: 1409–1417 [in Russian].
- Güvensen, A., Seçmen, Ö. & Şenol, S. G. 2013. Heterostyly in Linum aretioides. Turkish Journal of Botany 37: 122–129.
- Heywood, V. H. 1993. *Flowering plants of the world*. Oxford University Press, Oxford.

- Köhler, E. 1976. Pollen dimorphism and heterostyly in the genus *Waltheria* L. (Sterculiaceae). In: Ferguson, I. K. & Muller, J. (Eds), *The evolutionary significance of the exine* (Linnean Society Symposium, Series 1). Academic Press, London: 147–161.
- Lloyd, D. G. & Webb, C. J. 1992. The evolution of heterostyly. In: Barrett, S. C. H. (Ed.), *Evolution and function of hetero*styly. Springer, Berlin: 151–178.
- McDill, J., Repplinger, M., Simpson, B. B. & Kadereit, J. W. 2009. The phylogeny of *Linum* and Linaceae subfamily Linoideae, with implications for their systematics, biogeography and evolution of heterostyly. *Systematic Botany* 34: 386-405.
- Moore, P. D., Webb, J. A. & Collinson, M. E. 1991. Pollen analysis (2nd ed.). Blackwell Scientific Publications, Oxford.
- Naiki, A. 2012. Heterostyly and the possibility of its breakdown by polyploidization. *Plant Species Biology* 27: 3–29.
- Naiki, A. & Nagamasu, H. 2003. Distyly and pollen dimorphism in *Damnacanthus* (Rubiaceae). *Journal of Plant Research* 116: 105–113.
- Ockendon, D. G. 1968. Biosystematic studies. In: Linum perenne group. New Phytologist 67: 787–813.
- Ockendon, D. J. & Walters, S. M. 1968. *Linum* L. In: Tutin, T. G., & Heywood, V. H. (Eds.), *Flora Europaea* 2. Cambridge University Press, Cambridge: 206–211.
- Özcan, T. & Zorlu, E. 2009. A contribution to taxonomy of Turkish *Linum* based on seed surface patterns. *Biologia* (*Bratislava*), Section Botany 64: 723–730.
- Pérez-Barrales, R., Vargas, P. & Arroyo, J. 2006. New evidence for the Darwinian hypothesis of heterostyly: breeding systems and pollinators in *Narcissus* sect. Apodanthi. *New Phytologist* 171: 553–567.
- Ping, L. & Johnston, M. O. 2001. Comparative floral morphometrics of distyly in three evolutionary lineages of *Amsinckia* (Boraginaceae). *Canadian Journal of Botany* 79: 1332–1348.
- Podani, J. 2000. Introduction to the exploration of multivariate biological data. Backhuys Publishers, Leiden.
- Richards, A. J. 1997. *Plant breeding systems* (2nd ed.). Chapman and Hall, London.

13

- Richards, J. H. & Barrett, S. C. H. 1992. The development of heterostyly. In: Barrett, S. C. H. (Ed.), *Evolution and function of heterostyly*. Springer, Berlin, Heidelberg & New York: 85–127.
- Rogers, C. M. 1979. Distyly and pollen dimorphism in *Linum suffruticosum* (Linaceae). *Plant Systematics and Evolution* 131: 127–132.
- Rohlf, F. J. 1998. NTSYS-PC. *Numerical taxonomy and multivariate analysis system. version* 2.02i. Applied Biostatistics, Inc., New York.
- Saad, S. I. 1961. Pollen morphology and sporoderm stratification in *Linum. Grana* 3: 109–129.
- Sharifnia, F. & Assadi, M. 2001. Flora of Iran, No. 34: Linaceae. Research Institute of Forests (Ministry of Jahade-Sazandegi and Rangelands, Islamic Republic of Iran), Tehran.
- Talebi, S. M., Sheidai, M., Atri, M., Sharifnia, F. & Noormohammadi, Z. 2012a. Genome size, morphological and palynological variations, and heterostyly in some species of the genus *Linum* L. (Linaceae) in Iran. *African Journal of Biotechnology* 11: 16040–16054.
- Talebi, S. M., Sheidai, M., Atri, M., Sharifnia, F. & Noormohammadi, Z. 2012b. Palynological study of the genus *Linum* in Iran (a taxonomic review). *Phytologia Balcanica* 18: 293–303.
- Thompson, J. D. 2005. *Plant Evolution in the Mediterranean*. Oxford University Press, New York.
- Vuilleumier, B. S. 1967. The origin and evolutionary development of heterostyly in the angiosperms. *Evolution* 21: 210–226.
- Wang, H., Yu, W. B., Chen, J. Q. & Blackmore, S. 2009. Pollen morphology in relation to floral types and pollination syndromes in *Pedicularis* (Orobanchaceae). *Plant Systematics* and Evolution 277: 153–162.
- Weller, S. G. 2009. The different forms of flowers—what have we learned since Darwin? *Botanical Journal of the Linnean Society* 160: 249–261.
- Xavier, K. S. & Rogers, C. M. 1963. Pollen morphology as a taxonomic tool in *Linum. Rhodora* 65: 137–145.